

Real Estate Data Tech

Offices Business Review: Querétaro 1Q 2024



QRO 1Q 2024

Index

We are Datoz	2
Methodology	2
Market	3
Submarkets	Z
Economic perspective	Ę
Summary	Ę
Inventory	6
New spaces	6
Gross absorption	7
Availability rate	7
Asking prices	3
Looking forward	g
Glossary	10
Legal notice	1
Contact	1.



We are Datoz

We combine continuous commercial real estate research with cutting edge software to provide transparency to the industry through impartial and constantly updated market intelligence.

Our research team monitors and records real estate activity throughout México, covering 24 markets in the industrial segment, 5 markets in the corporate segment and 15 markets in the retail segment.

Research efforts include field verification activities that reinforce our data precision and provide our researchers with physical evidence to support our monthly market updates. Datoz proprietary software allows users to connect online any time and from anywhere. Our suite of products offers the possibility to browse verified available spaces, download property brochures, view details from thousands of lease and sale transactions, customize data-sets, download statistics and indicators in friendly and customizable formats, among many other features.

Methodology

We work with an extensive network of market participants and maintain constant contact to update information on a monthly basis. In this manner, we ensure that key market data comes directly from the professionals involved in diverse activities that affect commercial real estate in each and every market.

Our researchers verify all collected data and visit markets regularly to corroborate information that can only be validated through physical surveys and on-site inspections.

We continuously work to standardize number formats, calculations and ratios in order to present our results in a simple and comprehensible manner. Once data has been thoroughly verified and meets quality standards, it is merged and loaded unto our database, which in turn compares it against other entries pertaining to the same property and market to validate its place in a building's historic timeline.

Furthermore, our analysts continually review our data-sets in order to proactively amend anomalies and in doing so help maintain the highest standards of quality for real estate data in Mexico



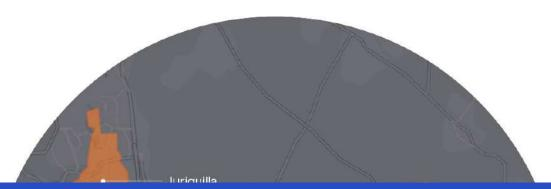
Market



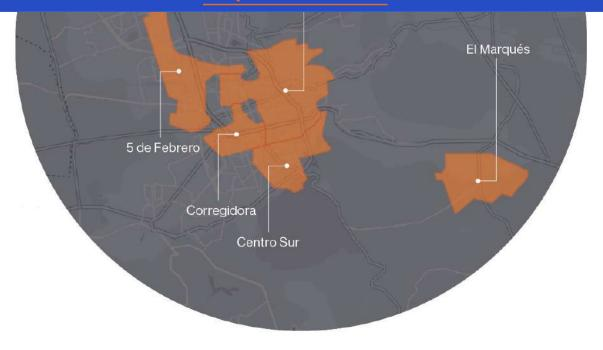




Submarkets



Get exclusive access to the market report with your Datoz subscription





in January 7074, Industrial production in Mouton gross 1.9% according forces by the completed section, which increased by E-9% compared to the same month in 2023. Manufacturing industry way a decrease of 1.4%.

Employment is the manufacturing industry declined by 15% annually buring usingary 2004. The chamical industry was the sector with a 2% increase in

By the end of 2023, Poreign Direct Investment (FDI) is Mexico reached \$56.056 billion, J79s Reprint their in 2022, Harring a historical peak,

IN JAPOURLY 20214, private consumption expensional an annual growth of 19%, driven by imported pools, which recreased by 16.5%, according to

according to the fugicinal mobilities of Station us and Geography (MEG).

employment, but clothing manufacturing contracted by 1.8%



according to the Secretaries of Economy

Antilion square matters (art 5).

recitable in Tipacous.

Get exclusive access to the market report with your Datoz subscription

Request Your Demo

1. The northwest region closed IS 2024 with a total inventory of 24.5:

 From January to March 2024. The region accomulated construction starts totaling 65,476 square maters (n°2), with activity particularly.

By the end of 13 2024. To region added 985,789 square motors in 21 of

4. From January to March 2024, the northwest region recorded a gross

1. The net absorption accompleted by the region by the end of 10 2024.

1. By the end of 10 2024, the average histing price in the region was \$6.51

new spaces, including vacancies and speculative buildings.

The northwest region recorded a total availability rate of \$10%.

all exceptions of TA, 703 equates revises a lor 'D.

was -0.575 equans meters in 10.

USD per square meter per month.

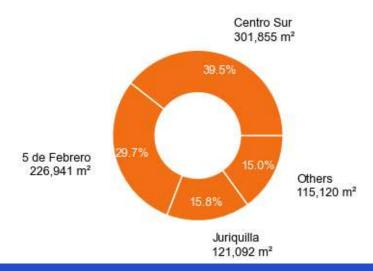
Summary

MEG.




Inventory

Querétaro closed the 1Q 2024 with an existing inventory of 765,008 m^2 . Centro Sur is the largest corridor, concentrating 39.5% of the inventory, equivalent to 301,855 m^2 , followed by 5 de Febrero with 226,941 m^2 . The inventory under construction was 3,236 m^2 .

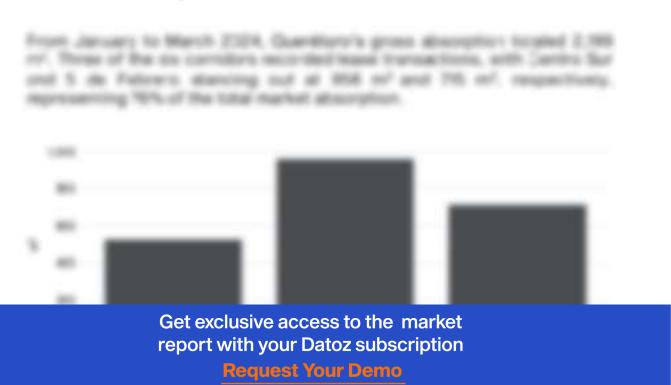


Get exclusive access to the market report with your Datoz subscription






Gross absorption (YTD)



Availability rate









Get exclusive access to the market report with your Datoz subscription



The Bagic recitor has been characterized by its automotive and topicities focus. Its gatomatical location has allowed regor automaters such as Batti. OR Munic. Missan areneg others, to establish fluorouses in the region, leading to the attraction of automotive eugsty chains. Alongoide this specialized influency. The acquisition of family by and users has remained solves, primarily by compared of Chinese engage. This is due to disruptions

In this same, the actions this industry and resentening been been the driving forces before the demand for reductinal spaces in the Bajlo region, which recessed by 65% in just 60 2004 companie to the same period in 2003. Quantities led the gross absorption, with a 50% recesses, driven by subsentine reducing suppliers and the gross absorption, with a 50% recesses.

Looking forward

Interfer manufacturing.

roombs, seaching 5.08%.

superienced once 2021.

by 17%, reaching \$0.5x USD/W/Insunits.

2025

is suggely chains classed by the responsiving brand.

Get exclusive access to the market report with your Datoz subscription

Request Your Demo

Magariachile, Ean Luis Potosi baggar 2028 with dynamics in land angulation and industrial warehouse occupancy. In 10 2024, the market saw a 54% increase in industrial space discognise companied to the came period in

In the first three reports of the year, construction activity in the region declined by 10% compared to the same period in (60% However, speculative construction starts continue to be registered, marrly in Condition, with a 100% recessor, continue to the care period of 100%.

The addition of speculative spaces influenced the increase in populative spaces in the region, which grow by 90% in SQ 2004 compared to SQ 2003. In terms of populations, rate, if increased by SI basic points, over the last IV.

Like it other regions, asking prices for industrial spaces in the Sajit-West continued to repertures approximat increases, in the last year, prices rose

trough, reseatments have been pronunced in various markets in the region that will materialize in the coming months. Despite being an election year. the region will continue with the growth and denignic pook it has

By the end of 10 2024, Aguancalization and San Lun Potosi recorded



Glossary

Inventory: sum of the area of all existing buildings type A+, A and B according to most developers and institutional brokerage companies of the period.

New spaces: sum of space area that started promotion in the period.

Gross absorption: sum of leased, subleased and sold area during the period.

Availability rate: available area divided by inventory of the period.

Asking prices: weighted average asking price weighted by the available area of the period.



Legal notice

The material presented in this document by Datoz Real Estate refers to information collected from the market and provided by trusted sources. The contents shall be exclusively informative without legal value or effect or of any other nature, so Datoz Real Estate is not responsible for any damage that results from or may derive from the use or misuse that is made of these contents. For more information about this report or any other investigative material of Datoz consult our website www.datoz.com.

Contact



Jose M. Jimenez 465, Int. P6 L602 A, Col. San Pedro Centro, C.P. 66200 S.P.G.G., N.L.









info@datoz.com

